DOVER PUBLIC LIBRARY Delaware Division of Libraries - 2009 Library Profiles

Address:	45 South State Street	
	Dover, DE 19901	

Contact Information:

Voice:	(302) 736-7030
Fax:	(302) 736-5087

Exterior Photo:

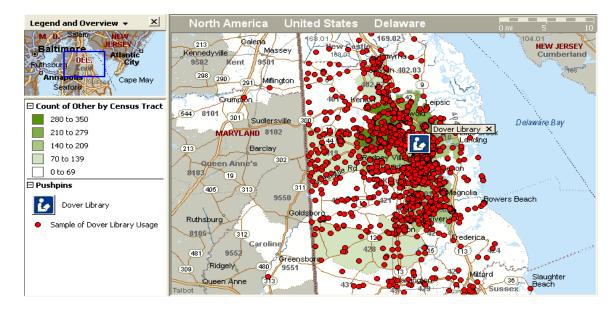


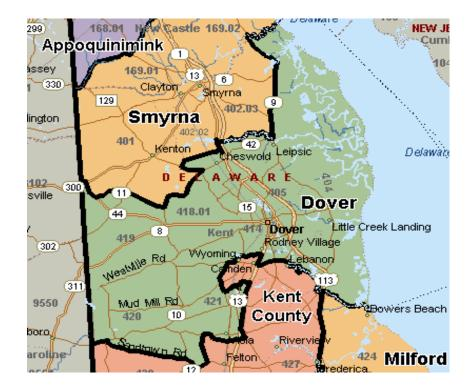
Library Type: Anchor

INPUTS

Estimated Size of Building (Gross Square Feet) :	17,090
Legal Service Population:	42,000
Estimated Service Population - 2008 (Census Tract Method):	77,985
Projected Service Population - 2013 (Census Tract Method):	85,475
Registered Borrowers:	36,881
Total 2007 Income:	\$ 2,253,420
Total 2007 Expenditures:	\$ 1,247,489
2007 Materials Expenditures:	\$ 234,091
Holdings (materials collection size):	131,130
ALA Accredited MLS Staff (FTEs):	7.00
Total Staff (FTEs):	17.55
Public Internet Terminals:	21
Number of Meeting Room Seats:	116

LIBRARY SERVICE AREA (CENSUS TRACT METHOD)



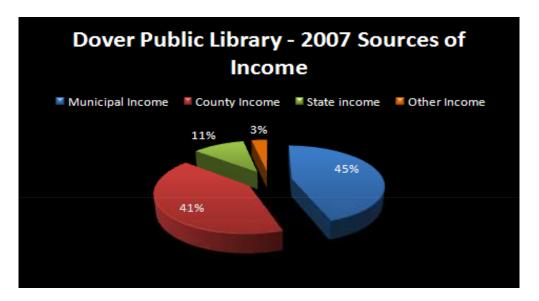


Hours of Operation:

Sunday: 1:00 PM - 5:00 PM Monday: 9:00 AM - 9:00 PM Tuesday: 9:00 AM - 9:00 PM Wednesday: 9:00 AM - 9:00 PM Thursday: 9:00 AM - 9:00 PM Friday: 9:00 AM - 5:00 PM Saturday: 9:00 AM - 5:00 PM

Estimated Annual Hours of Operation:

3,464



Interior Photo:



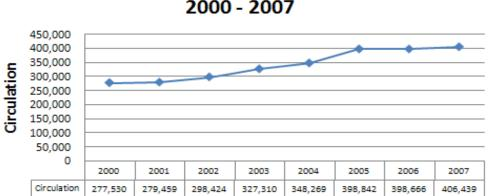
Interior Photo:



OUTPUTS:

2007 Total Circulation:	406,439
2007 Adult Circulation:	223,222
2007 Children's Circulation:	183,217

Circulation History:



Dover Public Library Circulation History 2000 - 2007

OUTPUTS (Continued):

Library Visits:	396,837
Number of Reference Transactions:	18,122
Number of Programs:	304
Program Attendance:	10,241
Number of Uses of Electronic Resources:	NA

DERIVATIVE MEASURES:

Circulation per Capita:	5.21
Library Visits per Capita:	5.09
Library Holdings per Capita:	1.68
Collection Turnover:	3.10
Materials Expenditures per Capita:	\$ 3.00
Square Feet of Library Space per Capita:	0.22
Circulation per Sq. Ft.:	23.78
Circulation per Hour Open:	117.33
Library Visits per Hour Open:	114.56
Cost per Circulation:	\$ 3.07
Cost per Hour Open:	\$ 360.13
Program Attendance per 100 Persons in Service Area:	13.13
MLS Staff per 10,000 Persons in Service Area:	0.90
Total Library Staff per 10,000 Persons in Service Area:	2.25

KEY COMPARATIVE MEASURES

Expenditures per Capita

Bear Public Library		10.04
Brandywine Hundred Library		31.21
Dover Public Library		16.00
The Wilmington Institute Library	\$	41.55
First Quartile	\$	14.51
Second Quartile	\$	23.60
Third Quartile	\$	33.79
Fourth Quartile	\$	41.55

KEY COMPARATIVE MEASURES

Materials Expenditures per Capita

\$ 1.94
\$ 5.31
\$ 3.00
\$ 5.14
\$ 2.74
\$ 4.07
\$ 5.18
\$ 5.31
\$ \$ \$ \$ \$ \$ \$ \$

Holdings per Capita

0.81
2.12
1.68
6.82
1.46
1.90
3.29
6.82

Turnover Rate

Bear Public Library	8.65
Brandywine Hundred Library	7.43
Dover Public Library	3.10
The Wilmington Institute Library	0.65
First Quartile	2.49
Second Quartile	5.27
Third Quartile	7.74
Fourth Quartile	8.65

KEY COMPARATIVE MEASURES

Program Attendance per 100 Population Served

7.58
9.31
13.13
42.85
8.88
11.22
20.56
42.85

Number of Librarians (MLS and Non-MLS)

Bear Public Library	5.68
Brandywine Hundred Library	10.50
Dover Public Library	7.50
The Wilmington Institute Lib	8.50
First Quartile	7.04
Second Quartile	8.00
Third Quartile	9.00
Fourth Quartile	10.50

Total Staff

Bear Public Library	13.48
Brandywine Hundred Library	29.75
Dover Public Library	17.55
The Wilmington Institute Lib	31.50
First Quartile	16.53
Second Quartile	23.65
Third Quartile	30.19
Fourth Quartile	31.50

KEY COMPARATIVE MEASURES

Square Feet of Facility per Capita

Bear Public Library	0.17
Brandywine Hundred Library	0.49
Dover Public Library	0.22
The Wilmington Institute Lib	0.71
First Quartile	0.21
Second Quartile	0.36
Third Quartile	0.55
Fourth Quartile	0.71

Library Visits per Square Feet of Facility

Bear Public Library	16.21
Brandywine Hundred Library	12.68
Dover Public Library	23.22
The Wilmington Institute Lib	9.22
First Quartile	11.81
Second Quartile	14.45
Third Quartile	17.97
Fourth Quartile	23.22