HARRINGTON PUBLIC LIBRARY **Delaware Division of Libraries - 2009 Library Profiles**

Address: 110 Center Street

Harrington, DE 19952

Contact Information:

(302) 398-4647 Voice: (302) 398-3847 Fax:

Exterior Photo:

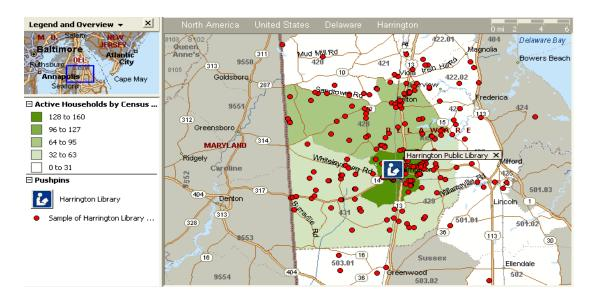


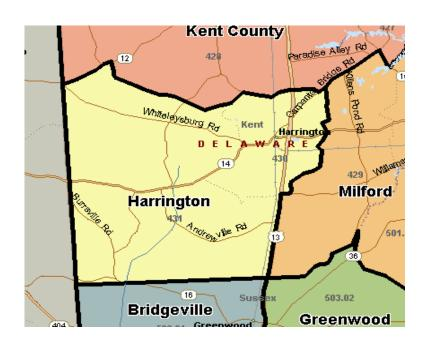
Library Type: Community Library (Small)

INPUTS

Estimated Size of Building (Gross Square Feet):	2,000
Legal Service Population:	11,178
Estimated Service Population - 2008 (Census Tract Method):	7,911
Projected Service Population - 2013 (Census Tract Method):	8,467
Registered Borrowers:	3,866
Total 2007 Income:	\$ 173,341
Total 2007 Expenditures:	\$ 168,807
2007 Materials Expenditures:	\$ 25,350
Holdings (materials collection size):	21,590
ALA Accredited MLS Staff (FTEs):	0.00
Total Staff (FTEs):	3.35
Public Internet Terminals:	9
Number of Meeting Room Seats:	50

LIBRARY SERVICE AREA (CENSUS TRACT METHOD)



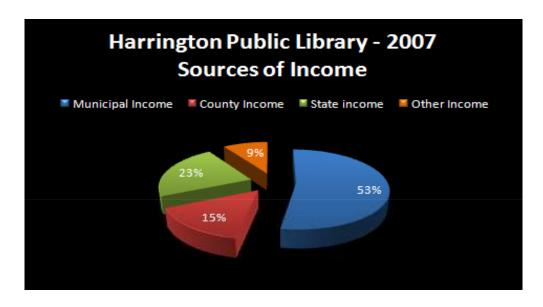


Hours of Operation:

Sunday: CLOSED

Monday: 10:30 AM - 6:00 PM Tuesday: 1:30 PM - 9:00 PM Wednesday: 10:30 AM - 6:00 PM Thursday: 1:30 PM - 9:00 PM Friday: 10:30 AM - 6:00 PM Saturday: 9:00 AM - 12:00 Noon

Estimated Annual Hours of Operation: 2,340



Interior Photo:



Interior Photo:

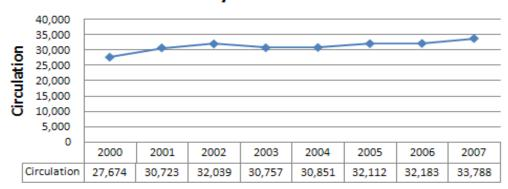


OUTPUTS:

2007 Total Circulation:33,7882007 Adult Circulation:15,5122007 Children's Circulation:18,276

Circulation History:

Harrington Public Library Circulation History 2000 - 2007



OUTPUTS (Continued):

Library Visits: 37,504

Number of Reference Transactions: 7,250

Number of Programs: 137

Program Attendance: 2,341

Number of Uses of Electronic Resources: NA

DERIVATIVE MEASURES:

Circulation per Capita: 4.27

Library Visits per Capita: 4.74

Library Holdings per Capita: 2.73

Collection Turnover: 1.56

Materials Expenditures per Capita: \$ 3.20

Square Feet of Library Space per Capita: 0.25

Circulation per Sq. Ft.: 16.89

Circulation per Hour Open: 14.44

Library Visits per Hour Open: 16.03

Cost per Circulation: \$ 5.00

Cost per Hour Open: \$ 72.14

Program Attendance per 100 Persons in Service Area: 29.59

MLS Staff per 10,000 Persons in Service Area: 0.00

Total Library Staff per 10,000 Persons in Service Area: 4.23

KEY COMPARATIVE MEASURES

Expenditures per Capita

Bridgeville Public Library	\$	26.98
Corbit-Calloway Memorial Library	\$	76.51
Delaware City Public Library	\$	87.94
Delmar Public Library	\$	18.94
Frankford Public Library	\$	29.67
Greenwood Public Library	\$	74.53
Harrington Public Library	\$	21.34
La Biblioteca del Pueblo Library	\$	45.69
North Wilmington Branch	\$	169.56
Selbyville Public Library	\$	25.32
	_	

First Quartile \$ 25.74

Second Quartile \$ 37.68 Third Quartile \$ 76.02

Fourth Quartile \$ 169.56

Materials Expenditures per Capita

Bridgeville Public Library	\$ 4.91
Corbit-Calloway Memorial Library	\$ 6.80
Delaware City Public Library	\$ 6.50
Delmar Public Library	\$ 1.99
Frankford Public Library	\$ 6.01
Greenwood Public Library	\$ 7.85
Harrington Public Library	\$ 3.20
La Biblioteca del Pueblo Library	\$ 3.90
North Wilmington Branch	\$ 21.65
Selbyville Public Library	\$ 5.03
First Quartile	\$ 4.15
Second Quartile	\$ 5.52
Third Quartile	\$ 6.72
Fourth Quartile	\$ 21.65

Holdings per Capita

3.63
10.13
8.64
1.67
2.41
5.40
2.73
10.01
26.84
3.20
2.85
4.51
9.67
26.84

Turnover Rate

Bridgeville Public Library	2.52
Corbit-Calloway Memorial Library	1.75
Delaware City Public Library	1.50
Delmar Public Library	2.37
Frankford Public Library	1.97
Greenwood Public Library	2.72
Harrington Public Library	1.56
La Biblioteca del Pueblo Library	0.16
North Wilmington Branch	0.20
Selbyville Public Library	1.45
First Quartile	1.46
Second Quartile	1.66
Third Quartile	2.27
Fourth Quartile	2.72

Program Attendance per 100 Population Served

• •	
Bridgeville Public Library	55.49
Corbit-Calloway Memorial Library	125.38
Delaware City Public Library	111.07
Delmar Public Library	55.61
Frankford Public Library	44.88
Greenwood Public Library	87.50
Harrington Public Library	29.59
La Biblioteca del Pueblo Library	122.04
North Wilmington Branch	147.34
Selbyville Public Library	44.66
First Quartile	47.53
Second Quartile	71.56
Third Quartile	119.30
Fourth Quartile	147.34

Number of Librarians (MLS and Non-MLS)

Bridgeville Public Library	2.63
Corbit-Calloway Memorial Library	1.00
Delaware City Public Library	0.88
Delmar Public Library	4.53
Frankford Public Library	1.00
Greenwood Public Library	0.88
Harrington Public Library	2.00
La Biblioteca del Pueblo Library	0.00
North Wilmington Branch	0.88
Selbyville Public Library	2.00
First Quartile	0.88
Second Quartile	1.00
Third Quartile	2.00
Fourth Quartile	4.53

Total Staff

Bridgeville Public Library	5.25
Corbit-Calloway Memorial Library	4.20
Delaware City Public Library	3.13
Delmar Public Library	4.53
Frankford Public Library	3.90
Greenwood Public Library	4.88
Harrington Public Library	3.35
La Biblioteca del Pueblo Library	1.37
North Wilmington Branch	4.41
Selbyville Public Library	3.92
First Quartile	3.49
Second Quartile	4.06
Third Quartile	4.50
Fourth Quartile	5.25

Square Feet of Facility per Capita

Bridgeville Public Library	0.17
Corbit-Calloway Memorial Library	1.59
Delaware City Public Library	5.97
Delmar Public Library	0.38
Frankford Public Library	0.35
Greenwood Public Library	0.64
Harrington Public Library	0.25
La Biblioteca del Pueblo Library	0.50
North Wilmington Branch	2.31
Selbyville Public Library	0.73
First Quartile	0.36
Second Quartile	0.57
Third Quartile	1.38
Fourth Quartile	5.97

Library Visits per Square Feet of Facility

	•
Bridgeville Public Library	38.03
Corbit-Calloway Memorial Library	5.93
Delaware City Public Library	1.61
Delmar Public Library	11.21
Frankford Public Library	8.35
Greenwood Public Library	18.44
Harrington Public Library	18.75
La Biblioteca del Pueblo Library	7.68
North Wilmington Branch	11.18
Selbyville Public Library	7.25
First Quartile	7.36
Second Quartile	9.77
Third Quartile	16.63
Fourth Quartile	38.03