KIRKWOOD HIGHWAY PUBLIC LIBRARY Delaware Division of Libraries - 2009 Library Profiles

Address: 6000 Kirkwood Highway

Wilmington, DE 19808

Contact Information:

Voice: Closed for Rebuilding

Fax:

Exterior Photo:



Library Type: Regional

INPUTS

Estimated Size of Building (Gross Square Feet): 13,400

Legal Service Population: 52,702

Estimated Service Population - 2008 (Census Tract Method): 49,876

Projected Service Population - 2013 (Census Tract Method): 50,696

Registered Borrowers: 21,376

Total 2007 Income: \$ 1,228,455 **Total 2007 Expenditures:** \$ 1,210,644

2007 Materials Expenditures: \$ 230,052

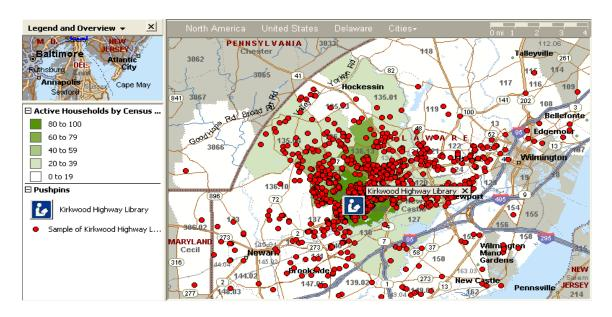
Holdings (materials collection size): 98,399

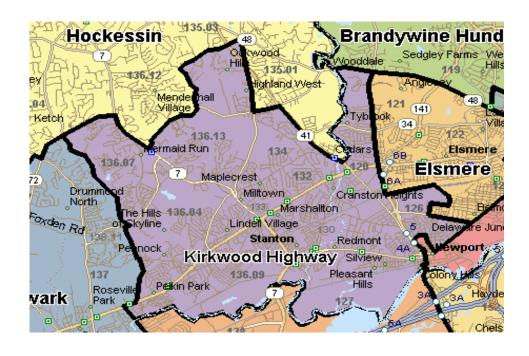
ALA Accredited MLS Staff (FTEs): 2.63

Total Staff (FTEs): 12.26

Public Internet Terminals: 11
Number of Meeting Room Seats: 50

LIBRARY SERVICE AREA (CENSUS TRACT METHOD)



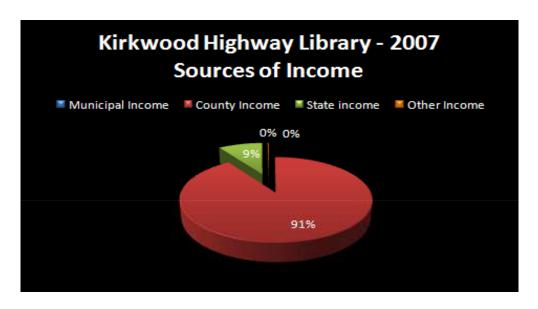


Hours of Operation:

The Kirkwood Highway is currently closed. A new facility is being built on the same site as the old library.

Estimated Annual Hours of Operation:

2,956



Drawing of New Facility Currently Under Construction:



Construction Photo:



OUTPUTS:

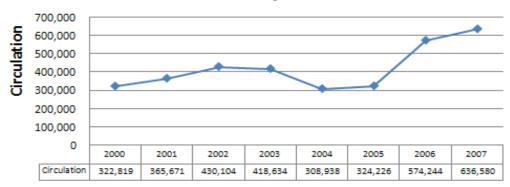
 2007 Total Circulation:
 636,580

 2007 Adult Circulation:
 470,209

 2007 Children's Circulation:
 166,371

Circulation History:

Kirkwood Highway Public Library Circulation History 2000 - 2007



OUTPUTS (Continued):

Library Visits: 196,984

Number of Reference Transactions: 30,356

Number of Programs: 338

Program Attendance: 6,525

Number of Uses of Electronic Resources: 10,900

DERIVATIVE MEASURES:

Circulation per Capita: 12.76

Library Visits per Capita: 3.95

Library Holdings per Capita: 1.97

Collection Turnover: 6.47

Materials Expenditures per Capita: \$ 4.61

Square Feet of Library Space per Capita: 0.27

Circulation per Sq. Ft.: 47.51

Circulation per Hour Open: 215.35 Library Visits per Hour Open: 66.64

Cost per Circulation: \$ 1.90

Cost per Hour Open: \$ 409.55

Program Attendance per 100 Persons in Service Area: 13.08

MLS Staff per 10,000 Persons in Service Area: 0.53

Total Library Staff per 10,000 Persons in Service Area: 2.46

KEY COMPARATIVE MEASURES

Expenditures per Capita

Hockessin Public Library	\$	22.75
Kent County Library	\$	16.73
Kirkwood Highway Library	\$	24.27
Milford District Free Public Library	\$	17.02
Newark Free Library	\$	18.35
South Coastal Library	\$	32.50
	_	4-0-

First Quartile \$ 17.35 Second Quartile \$ 20.55 Third Quartile \$ 23.89 Fourth Quartile \$ 32.50

KEY COMPARATIVE MEASURES

Materials Expenditures p	per Capita
--------------------------	------------

Hockessin Public Library	\$ 3.68
Kent County Library	\$ 1.63
Kirkwood Highway Library	\$ 4.61
Milford District Free Public Library	\$ 3.17
Newark Free Library	\$ 3.32
South Coastal Library	\$ 4.26
First Quartile	\$ 3.21
Second Quartile	\$ 3.50
Third Quartile	\$ 4.11
Fourth Quartile	\$ 4.61

Holdings per Capita

1.85
0.90
1.97
1.58
1.67
1.82
1.60
1.74
1.84
1.97

Turnover Rate

Hockessin Public Library	8.37
Kent County Library	2.83
Kirkwood Highway Library	6.47
Milford District Free Public Library	3.27
Newark Free Library	8.28
South Coastal Library	4.83
First Quartile	3.66
Second Quartile	5.65
Third Quartile	7.83
Fourth Quartile	8.37

KEY COMPARATIVE MEASURES

	Program	Attendance	per 100	Population	n Served
--	---------	-------------------	---------	-------------------	----------

Hockessin Public Library	11.34
Kent County Library	10.30
Kirkwood Highway Library	13.08
Milford District Free Public Library	23.97
Newark Free Library	17.02
South Coastal Library	73.27
First Quartile	11.78
Second Quartile	15.05
Third Quartile	22.23
Fourth Quartile	73.27

Number of Librarians (MLS and Non-MLS)

Hockessin Public Library	3.94
Kent County Library	1.00
Kirkwood Highway Library	4.18
Milford District Free Public Library	3.00
Newark Free Library	7.13
South Coastal Library	2.63
First Quartile	2.72
Second Quartile	3.47
Third Quartile	4.12
Fourth Quartile	7.13

Total Staff

Hockessin Public Library	10.69
Kent County Library	8.85
Kirkwood Highway Library	12.26
Milford District Free Public Library	13.00
Newark Free Library	16.05
South Coastal Library	8.63
First Quartile	9.31
Second Quartile	11.48
Third Quartile	12.82
Fourth Quartile	16.05

KEY COMPARATIVE MEASURES

Square Feet of Facility per Capita

Hockessin Public Library	0.33
Kent County Library	0.20
Kirkwood Highway Library	0.27
Milford District Free Public Library	0.32
Newark Free Library	0.30
South Coastal Library	0.48
First Quartile	0.28
Second Quartile	0.31
Third Quartile	0.32
Fourth Quartile	0.48

Library Visits per Square Feet of Facility

Hockessin Public Library	18.61
Kent County Library	8.10
Kirkwood Highway Library	14.70
Milford District Free Public Library	15.63
Newark Free Library	14.57
South Coastal Library	16.33
First Quartile	14.60
Second Quartile	15.17
Third Quartile	16.16
Fourth Quartile	18.61